



7th Annual Andean Conference 2013 W Hotel, Santiago, March 20th, 2013

Agenda

Company overview

Global industry update

Financial performance

Business plan

Conclusion

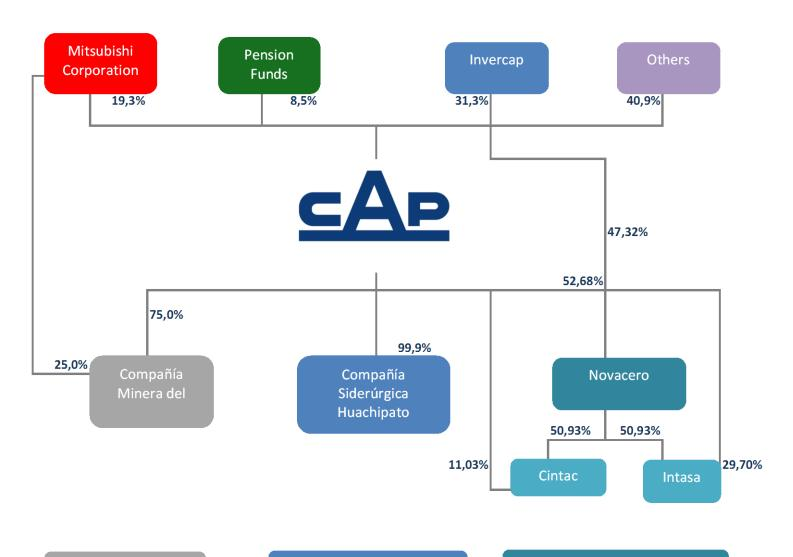


CAP S.A. – Vertically integrated company

- Exports iron ore products, mainly to Asia
- Produces steel for the domestic market
- Processes value-added steel solutions in Chile, Peru and Argentina
- Consolidated Revenues, EBITDA₍₁₎ and Net Income of US\$ 2.5 billion, US\$
 764 million and US\$ 231 million, respectively in 2012



Corporate structure









Iron ore mining operations

Consist of three different and independent areas of operation in the north of Chile, located around the cities of La Serena, Vallenar and Copiapó:

Cities

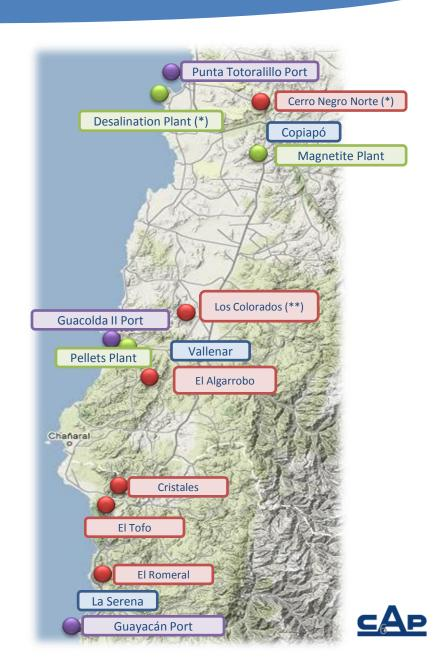
Mines

Plants

Ports

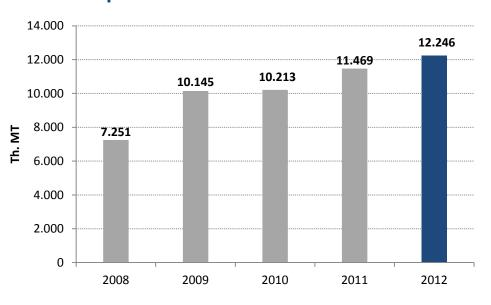


^{**} Under expansion process

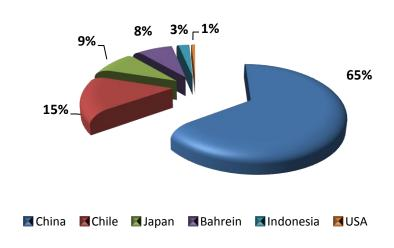


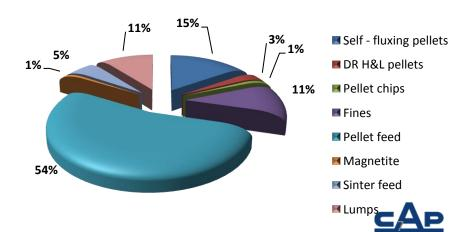
Shipments and markets

Shipments



Shipments by markets and products 2012





Resources and reserves of magnetite ore

Mine / Deposit	Total Minera	al Resources (1)	Reserves (2)		
	MTM	Grade (% Fe)	MTM	Grade (% Fe)	
Existing operations					
Los Colorados (under expansion)	986	34,8%	244	46,4%	
El Romeral	459	28,3%	105	30,2%	
El Algarrobo	133	45,9%	46	49,3%	
Hierro Atacama I - Candelaria (3)	268	10,0%	268	10,0%	
Projects under construction					
Cerro Negro Norte	377	32,8%	189	36,5%	
Reserves for future development					
Tofo District	1.671	26,0%	690	28,7%	
El Laco	734	49,2%	376	56,7%	
El Algarrobo District	590	32,8%	118	35,5%	
Cristales	149	32,0%	2	57,3%	
Total	5.367	32,1%	2.040	35,2%	

Source: CAP

- As a result of continued successful exploration campaigns, iron ore resources have increased progressively over the years, reaching 5.367 million MT in 2012
- Current resources would allow for a potential production of over 40 million MT per year
- (1) Those minerals measured on a geological ore content feasible of being mined. (2) Those minerals measured on a geological content feasible of being mined economically. (3) CMP has the contract for processing the tailings of the Candelaria copper mine.

Note: Tonnages and grades of Fe are estimated by CAP's Mineria specialized professionals. The information presented, to comply with Chilean law 20.235, is currently under certification process by independent professionals in mining resources and reserves. The referred process will take approximately three years, starting on 2012, to be completed.

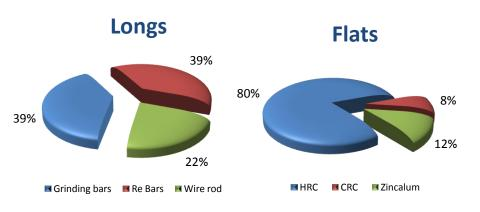


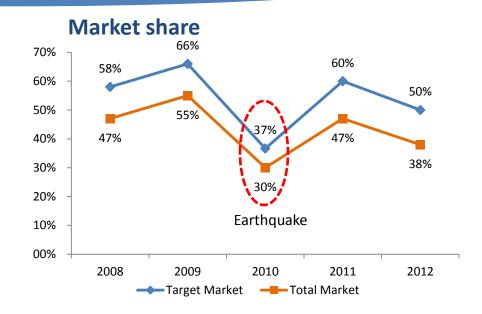


Steel production

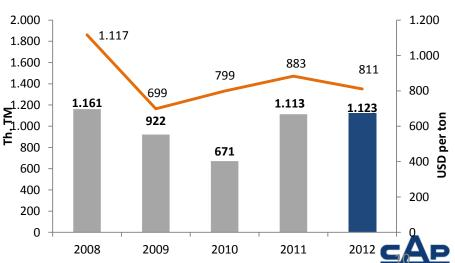
- The leader in Chile's steel market
- 1.45 million tons of annual liquid steel production capacity
- Strong long term commercial relations with customers in Chile
- Vertical integration in iron and limestone provides a competitive advantage in economic cycles

o Products:





Shipments and prices



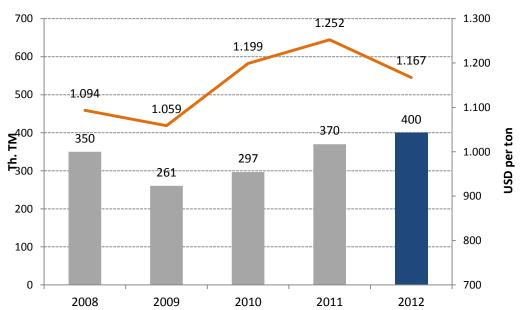




Steel processing

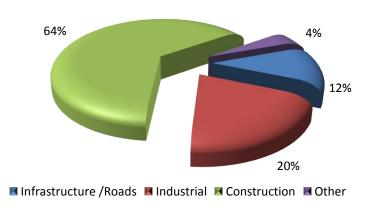
- Creates value-added solutions for the construction, industry and infrastructure sectors in Chile, Peru and Argentina
- Chile is Latinamerica's most advanced user of steel in construction
- Seeks to promote steel consumption

Shipments and prices





Sales by Sector





Agenda

Company overview

Global industry update

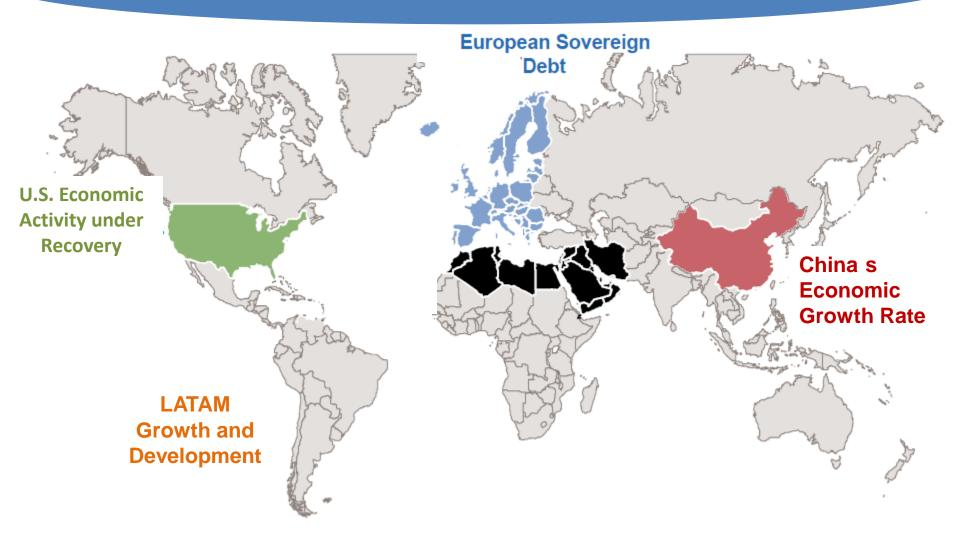
Financial performance

Business plan

Conclusion

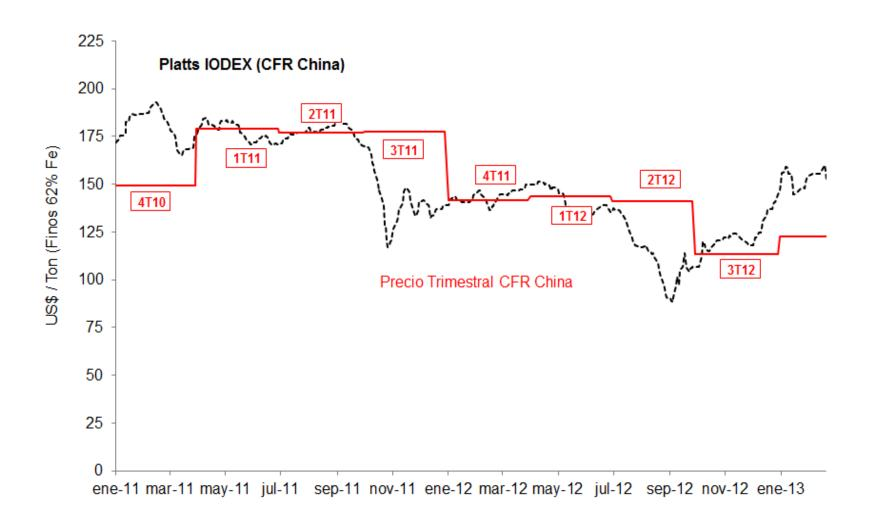


Areas to watch



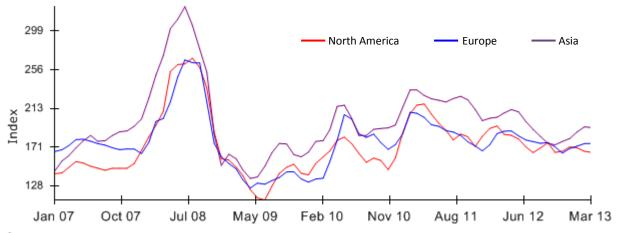


Iron ore spot and quarterly prices

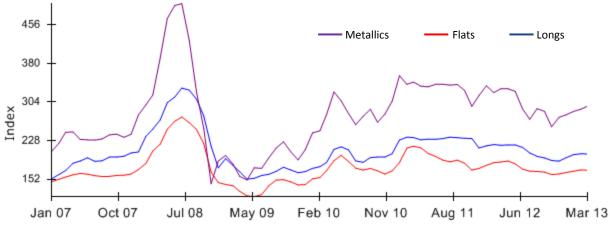




Evolution of steel prices



Source: www.crugroup.com

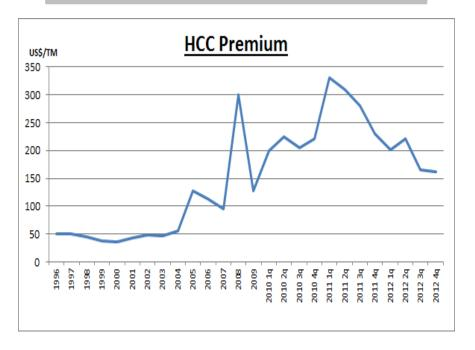


Source: www.crugroup.com

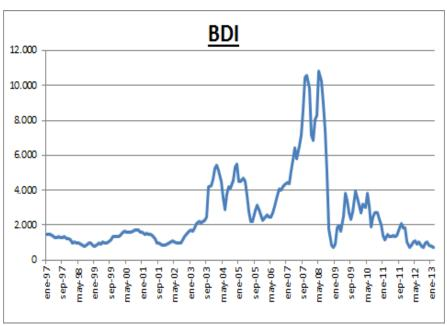


Evolution of key raw materials

Metallurgical Coal



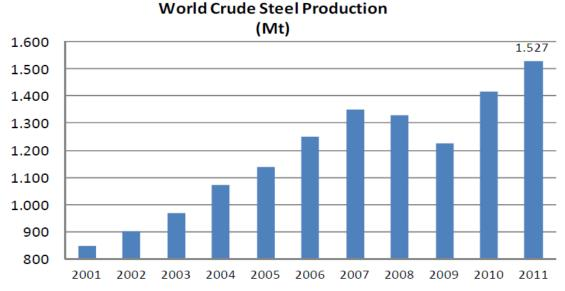
Baltic Dry Index



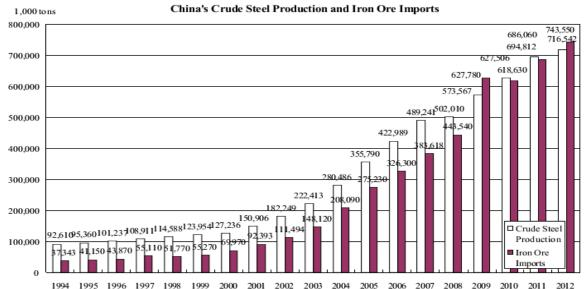
Source: CAP and The Baltic Exchange, Jan 2013



Growing world steel and China's production



In 2012, the WORLD Crude Steel production was 1.549 MT, a 1.4 % growth over 2011



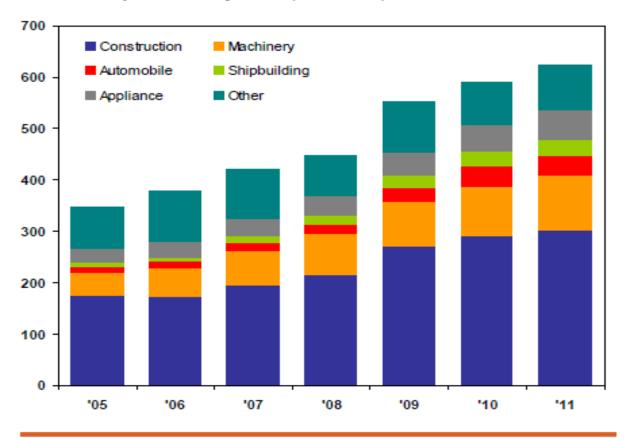
In 2012, China crude steel production grew a 3,2% and the iron ore imports grew 8,3%.



Source: WSA, Feb 2013

Uses of steel in China

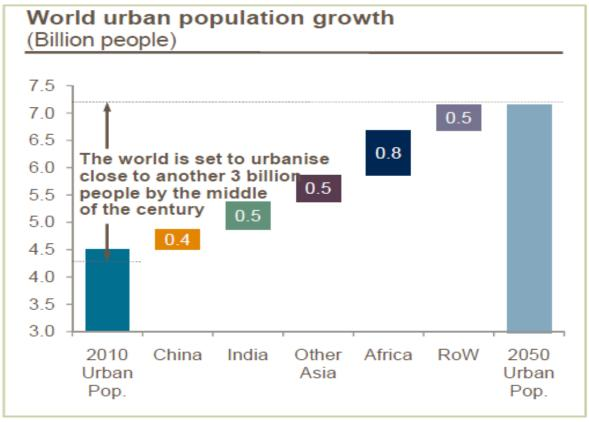
Steel consumption China by sector (mln tonnes)



Source: CLSA Asia-Pacific Markets February 2013



Global urbanization



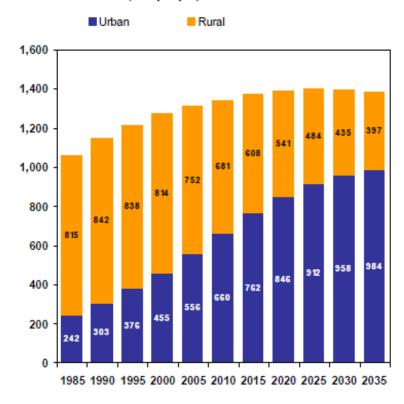
Source: UN, McKinsey, Rio Tinto

20 March 2012

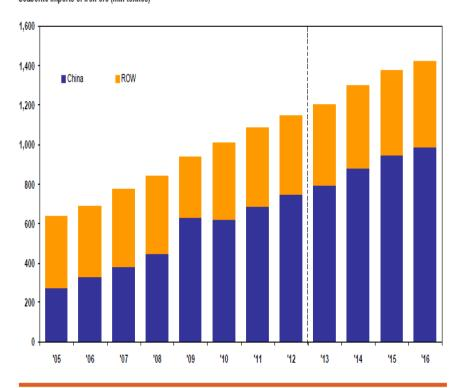


China's urbanization

Urbanization China (mln people)



Seaborne imports of iron ore (mln tonnes)

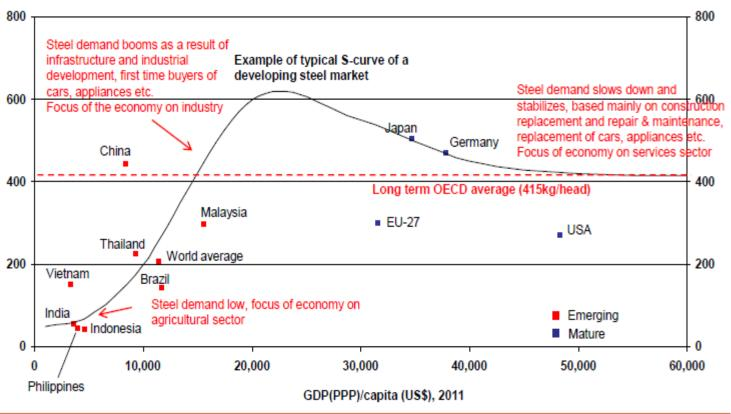


Source: United Nations Population Statistics February 2013 Source: CLSA Asia-Pacific Markets, SteelConsult February 2013



Sustained growth of steel consumption





Source: WSA, CIA, Tata Steel Construction Centre NL, SteelConsult February 2013



Agenda

Company overview

Global industry update

Financial performance

Business plan

Conclusion



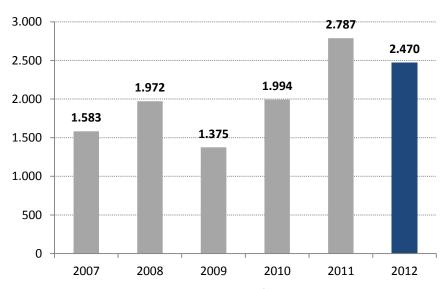
Financial evolution

USD Million	2008	2009	2010	2011	2012
Sales	1.972	1.375	1.994	2.787	2.470
EBITDA	534	128	740	1.184	764
EBITDA Margin	27,1%	9,3%	37,1%	42,5%	30,9%
Net Income	291	25	590	442	231
Cash	379	393	981	883	711
Gross Financial debt	880	907	1.001	628	719
Net Financial debt	501	514	20	(255)	8
Net Financial Debt /EBITDA	0,94	4,01	0,03	(0,22)	0,01
Capex	161	142	207	282	777

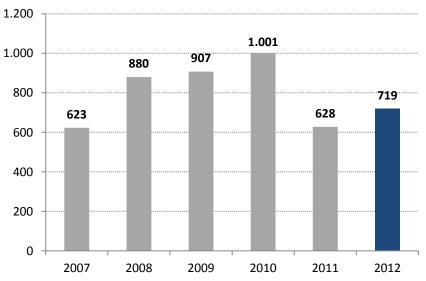


Financial performance

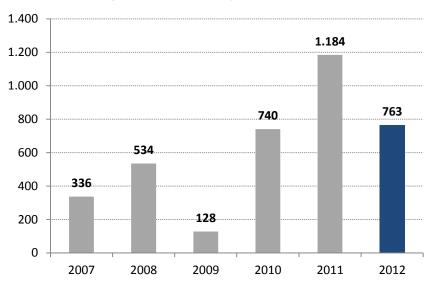
Sales (US\$ million)



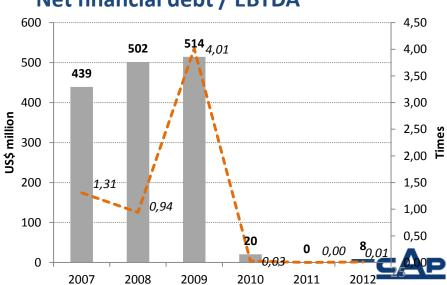
Gross financial debt (US\$ million)



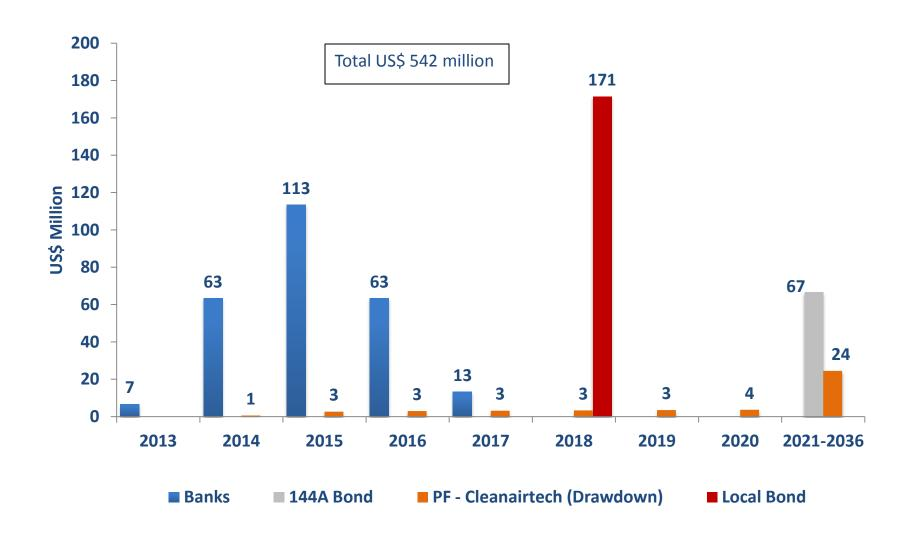
EBITDA (US\$ million)



Net financial debt / EBTDA

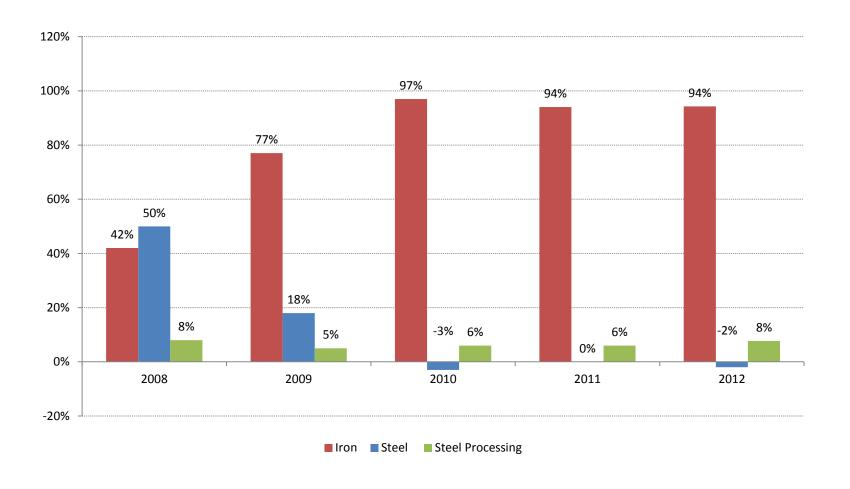


CAP S.A. - Debt maturity profile





EBITDA contribution by business





Agenda

Company overview

Global industry update

Financial performance

Business plan

Conclusion



Development program underway



Los Colorados (brownfield expansion)

- Current production: 5.2 million tonnes / Pellets and pellet feed
- Projected increase: 2.0 million tonnes / Pellet Feed
- Under construction and estimated production start-up: 1S 2013
- CAPEX: US\$ 413 million



Cerro Negro Norte (greenfield project)

- Production: 4.0 million tonnes / Pellet feed
- Under construction and estimated production startup: 4Q 2013
- CAPEX: US\$ 880 million



Development program underway



Romeral Phase V (mine life extension)

• CAPEX: US\$ 198 million

• Start - up: 1S 2014



Desalination plant

Capacity up to 400 lt/sec

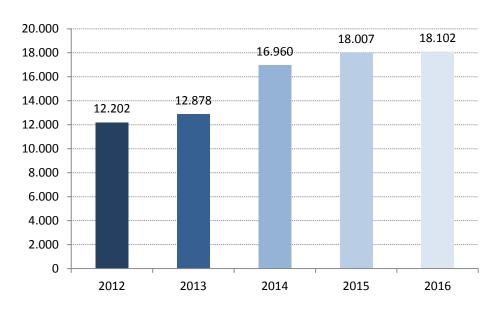
 Under construction and estimated production start-up: September 2013

• CAPEX: US\$ 360 million



Iron ore - Production capacity

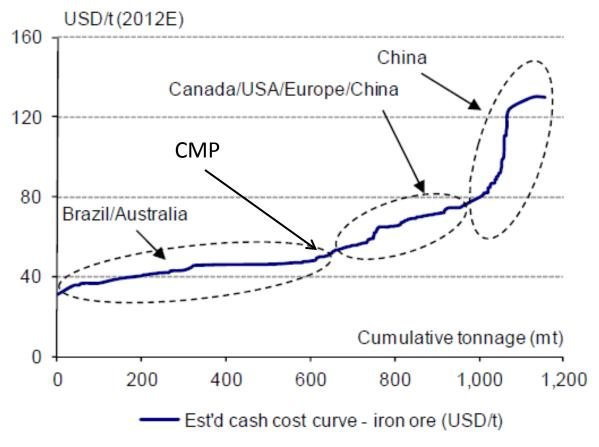




- The market projects a stronger demand for high quality pellet feed
- o In 2012 the average cash cost per ton was US\$ 48,76 FOB
- At production level of 18 million tons, cash cost is expected to reach US\$50,0 FOB
- Financing of existing expansion projects would be through internal cash generation
- Construction of a Desalination Plant (up to 600 lt/s) will cover water needs of Cerro Negro Norte
 project and third parties mining operations in the zone
- Investment in exploration will continue to improve knowledge of our mining property for future development and growth



Iron ore – Cash cost curve



Source: Deutsche Bank

CMP has a very competitive cash cost position



Steel production

- Domestic demand for steel is strongly influenced by Construction and Mining sectors.
 Demand for long steel in Chile substantially exceeds that for flat steel, due to the dinamism of the above mentioned industries
- Optimization of its steel production capabilities, through a gradual reorientation towards long steels
- Substantial global overcapacity in steel production, a significant obstacle to an increase in CAP's steel capacity
- Operational focus in cost efficiency and optimization of product lines and seeking commercialization synergies with steel processing business
- Main goal is to secure a domestic market share with tonnages of CAP's own steel and/or alternatively imported material



Steel processing

- Main focus is to serve the construction, industry and infrastructure sectors
- Chile is Latin America's most advanced user of steel in construction
- Operating at full capacity in Chile since 2010, following the country's GDP
- Growth focus in Peru and interest to enter Colombia and/or Brazil markets



Agenda

Company overview

Global industry update

Financial performance

Business plan

Conclusion



Strong fundamentals

- Substantial growth in the iron ore business
- Further expansion to 30 40 million tonnes possible through iron ore development projects currently under consideration
- Steel strategy to maintain its predominant position in Chile and have at least neutral EBITDA contribution to CAP Group
- CAP group is well positioned to benefit from a high growth potential of the steel processing business in Latin America
- Strong financial position provides viability to growth objectives



This information material may include certain forward-looking statements and projections provided by CAP S.A. (the "Company") with respect to the financial condition, results of operations, cash flows, plans, objectives, future performance, and business of the Company. Any such statements and projections reflect various estimates and assumptions by the Company concerning anticipated results and are based on the Company's expectations and beliefs concerning future events and, therefore, involve risks and uncertainties. Such statements and projections are neither predictions nor guarantees of future events or circumstances, which may never occur, and actual results may differ materially from those contemplated (expressed or implied) by such forward-looking statements and projections. No representations or warranties are made by the Company or any of its affiliates as to the accuracy of any such statements or projections. Whether or not any such forward looking-statements or projections are in fact achieved will depend upon future events, some of which are not within the control of the Company. Accordingly, the recipient of this material should not place undue reliance on such statements. Any such statements and projections speak only as of the date on which they are made, and the Company does not undertake any obligation, and expressly disclaims any obligation, to update or revise any such statements or projections as a result of new information, future events, or otherwise





www.cap.cl